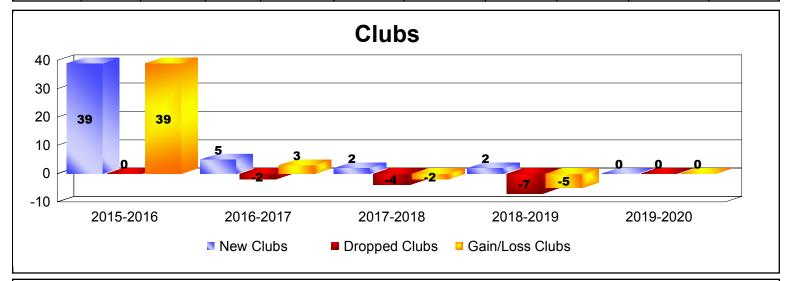
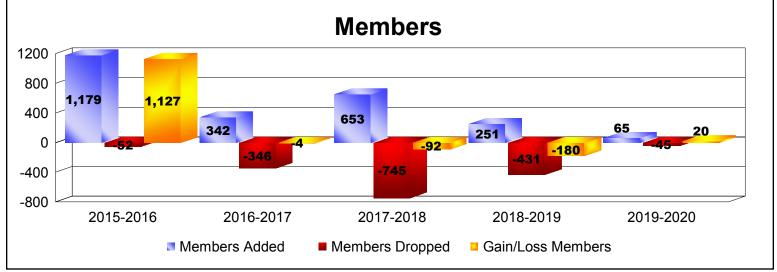
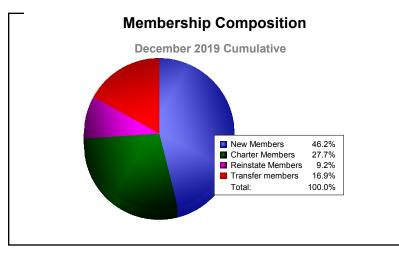
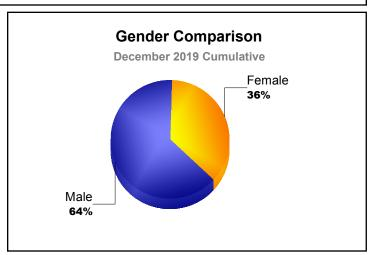
District 391 As of December 2019 Cumulative

Year	New Clubs	Dropped Clubs	Gain/ Loss Clubs	New Members	Charter Members	Reinstate Members	Transfer Members	Total Member Added	Total Members Dropped	Gain/ Loss Members
2015-2016	39	0	39	72	1107	0	0	1179	-52	1127
2016-2017	5	-2	3	173	161	0	8	342	-346	-4
2017-2018	2	-4	-2	429	209	7	8	653	-745	-92
2018-2019	2	-7	-5	73	129	44	5	251	-431	-180
2019-2020	0	0	0	30	18	6	11	65	-45	20
Average	10	-3	7	155	325	11	6	498	-324	174









MBR0065 Page 1 of 1 1/6/2020 4:35:11AM